Attec

HRL-3000-1-9 HEATLESS DESICCANT AIR DRYER **GENERAL ARRANGEMENT**

REV.

FRACTIONS =± 1/4 "

TOLERANCES UNLESS

OTHERWISE SPECIFIED:

ANGLES $=\pm$ 3° INCHES = \pm 1/2 "

FINISH = 250

THE SPECIFICATIONS AND DRAWINGS DISCLOSED HEREIN ARE THE SOLE PROPERTY OF ALTEC AIR, AND SHALL NOT BE COPIED OR USED AS THE BASIS FOR SALE OR MANUFACTURE WITHOUT EXPRESS WRITTEN PERMISSION.

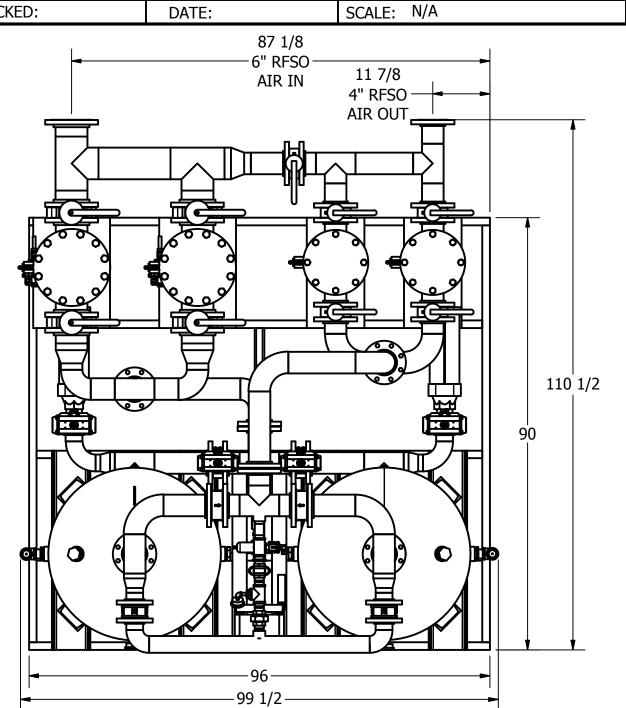
REVISION LOG

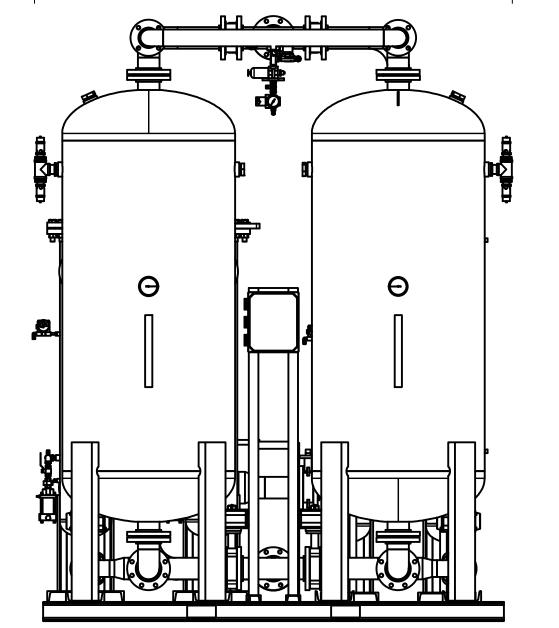
DESCRIPTION REV. ECO. APPROVED DATE Α

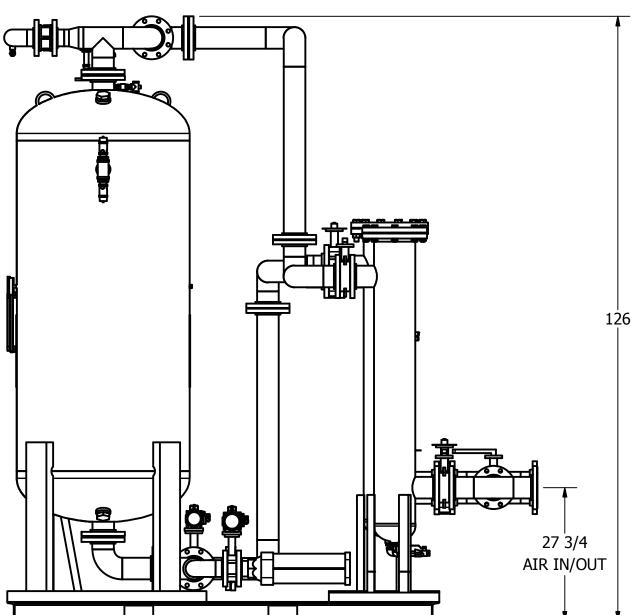
DRAWN: WS DATE: 6/15/2022 CHECKED:

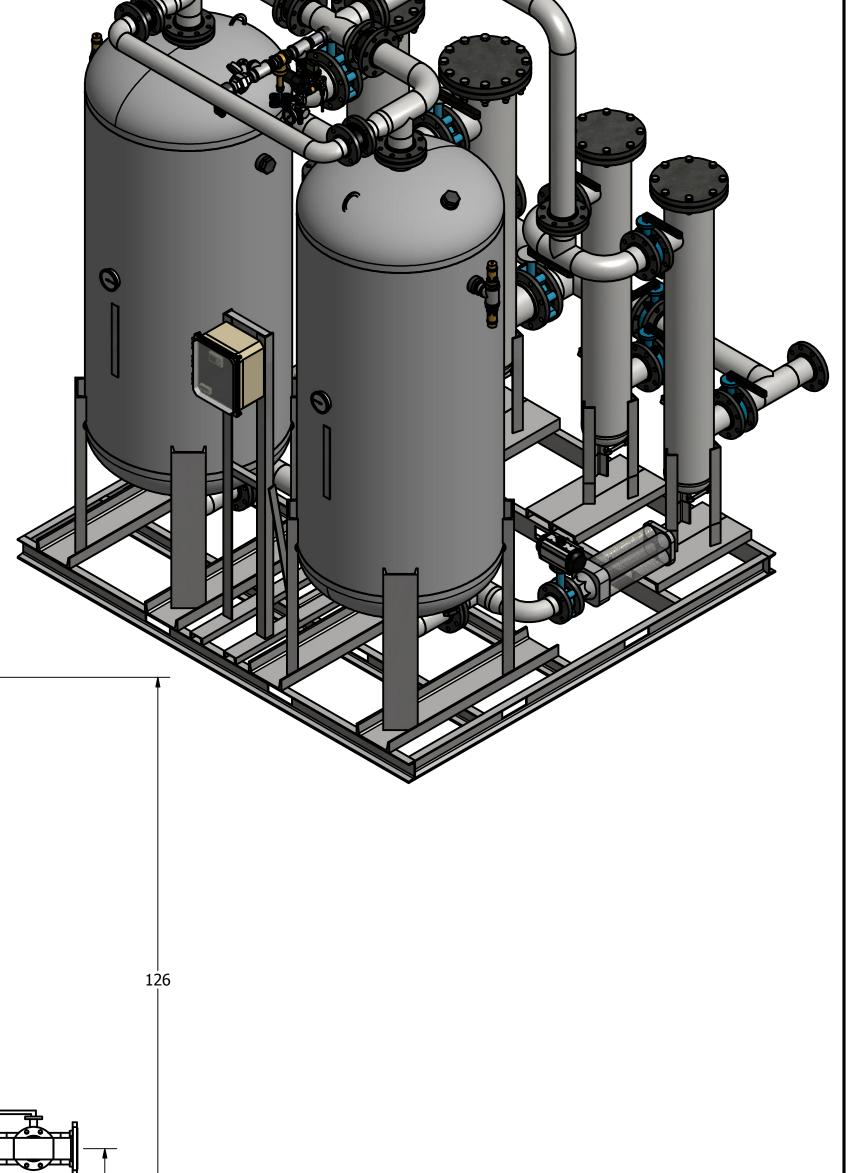
DRAWING NO. AT20-1484

SHEET: 1 OF 2









PRELIMINARY



HRL-3000-1-9 HEATLESS DESICCANT AIR DRYER GENERAL ARRANGEMENT

DRAWING NO.

AT20-1484

TOLERANCES UNLESS OTHERWISE SPECIFIED:

FRACTIONS =± 1/4 "

ANGLES = \pm 3° INCHES = \pm 1/2 "

FINISH = 250

REV.

THE SPECIFICATIONS AND DRAWINGS DISCLOSED HEREIN ARE THE SOLE PROPERTY OF ALTEC AIR, AND SHALL NOT BE COPIED OR USED AS THE BASIS FOR SALE OR MANUFACTURE WITHOUT EXPRESS WRITTEN PERMISSION.

REVISION LOG

ITEM

REV. ECO. DESCRIPTION DATE APPROVED
A

QTY

PARTS LIST

DESCRIPTION

CHECK VALVE, PURGE SCALE: N/A SHEET: 2 OF 2 CHECKED: DATE: ANGLE BODY VALVE, REPRESS 2 3 PRESSURE REGULATOR, PURGE 4 PRESSURE GAUGE, PURGE CHECK VALVE, OUTLET 6 PARTICULATE FILTER, CONTROL 7 DEW POINT MONITOR (OPTIONAL) RELIEF VALVE, TANK 8 9 PRESSURE REGULATOR, CONTROL 10 PRESSURE GAUGE, CONTROL 11 PRESSURE GAUGE, TANK 12 BUTTERFLY VALVE, INLET 13 COALESCER PRE-FILTER 14 ZERO LOSS DRAIN 15 BUTTERFLY VALVE, EXHAUST 16 MUFFLER, EXHAUST 17 PARTICULATE AFTER-FLTER PRESSURE DIFFERENTIAL GAUGE, FILTER 18 19 MANUAL BUTTERFLY VALVE, BYPASS 20 3300 LBS DESICCANT (16) (19) **PRELIMINARY**